

Series H20 Hub Shaft

- Simple installation on motor or machine with hub shaft and flexible spring mount
- Ultra-reliable design using long-life bearing
- Available unbreakable code disk
- Complete electrical protection and noise immunity tested to EN50082-2
- Available with environmental sealing to NEMA4 / IP66
- · Economical solution for medium resolution applications

APPLICATION/INDUSTRY

The Dynapar brand Series H20 Hub Shaft encoder is a rugged, reliable and economical encoder for direct coupling to motors or machine shafts.

DESCRIPTION

TOR MOUNT

M 0

> The flexible mount and integral hub shaft reduces cost, simplifies installation and reduces the overall depth by eliminating the traditional flange adapter and flexible coupling. Models with resolutions of 1024 or less are equipped with an unbreakable code disk that meets the demands of the most severe shock and vibration generating processes; use of long life bearings maintains internal alignment, avoiding failure due to the disk "crashes" so typical in competitive encoders. Protection against installation problems such as wiring errors prevents the encoder from damage, while immunity to electrical noise keeps the encoder signals intact. A NEMA4 / IP66 sealing option protects against damage from contamination.

The Series H20 Hub Shaft encoder is available with 3/8" or 5/8" I.D. hub shafts. Electrical options include: resolutions from 1 to 2540 pulses/revolution; unidirectional or bidirectional operation with optional index; single ended open collector or push-pull outputs, or differential line drivers; and a connector or cable exit terminations.

The Series H20 utilize the latest technology optical emitters and sensors, surface mount assembly and precisely fabricated metal components to deliver high reliability and performance in a compact and economical package.

FEATURES AND BENEFITS

- Mechanical / Environmental Features

 Integral hub shaft and flexible spring mount
 - Unbreakable, code disk and long life 80 lb. bearing option
 - Extended temperature range available
- NEMA4 / IP66 washdown rating option

Electrical Features

- Noise Immune to ESD, RFI and electrical transients
- High current outputs
- Over-Voltage protection
- Reverse Voltage protection
- Output Short-Circuit Protection

SPECIFICATIONS

STANDARD OPERATING CHARACTERISTICS

Code: Incremental

Resolution: 1 to 2540 PPR (pulses/revolution) Accuracy: (worst case any edge to any other edge) ≤1024 PPR (metal disk): ±7.5 arc-min. >1024 PPR (glass disk): ±2.5 arc-min. Format: Two channel quadrature (AB) with

optional Index (Z) and complementary outputs Phase Sense: A leads B for CCW shaft rotation as viewed from the shaft end of the encoder Quadrature Phasing: $90^{\circ} \pm 22.5^{\circ}$ electrical Symmetry: $180^{\circ} \pm 18^{\circ}$ electrical

Index: $180^\circ \pm 18^\circ$ electrical (gated with B low) Waveforms: Squarewave with rise and fall times less than 1 microsecond into a load capacitance of 1000 pf

ELECTRICAL

Input Power:

4.5 min. to 26 VDC max. at 80 mA max., not including output loads

Outputs:

7273 Open Collector: 30 VDC max., 40 mA sink max.

7272 Push-Pull and Differential Line Driver: 40 mA sink or source

4469 Differential Line Driver: 100 mA sink or source

Frequency Response: 100 kHz min.

Electrical Protection: Overvoltage, reverse voltage and output short circuit protected Noise Immunity: Tested to EN50082-2 (Heavy Industrial) for Electro Static Discharge, Radio Frequency Interference, Electrical Fast Transients, Conducted and Magnetic Interference

Mating Connector:

6 pin, style MS3106A-14S-6S (MCN-N4); 7 pin, style MS3106A-16S-1S (MCN-N5); 10 pin, style MS3106A-18-1S (MCN-N6) 5 pin, style M12: Cable with connector available 8 pin, style M12: Cable with connector available

MECHANICAL

Mating Shaft Requirements: Length: 0.38" min., 0.50" max. Runout: 0.010" max. TIR Endplay: ±0.025" max. Shaft Speed: Resolutions <1024 PPR: 10,000 RPM max. Resolutions >1024 PPR: 5,000 RPM max. Starting Torque: (max at 25 °C) without shaft seal: 1.0 oz-in; with shaft seal: 3.0 oz.-in Moment of Inertia: 3.0 ox 10⁻⁴ oz-in-sec² Weight: 10 oz. max.

ENVIRONMENTAL

Operating Temperature: Standard: 0 to +70 °C; Extended: -40 to +85 °C Storage Temperature: -40 to +90 °C Shock: 50 G's for 11 milliseconds duration Vibration: 5 to 2000 Hz at 20 G's Humidity: to 98% without condensation Enclosure Rating: NEMA12/IP54 (dirt tight, splashproof); NEMA4/IP66 (dust proof, washdown) when ordered with shaft seal and either MS connector or watertight cale exit





Encoders

Dynapar[™] brand

ELECTRICAL CONNECTIONS

Series H20 Hub Shaft

Connector & mate/accessory cable assembly pin numbers and wire color information is provided here for reference. H20 models with direct cable exit carry the same color coding as shown for each output configuration									
Encoder Function	Cable # 108594- 6 Pin Single Ended		Cable # 108595- 7 Pin Single Ended		Cable # 108596- 7 Pin Dif Line Drv w/o ldx		Cable # 1400635- 10 Pin Dif Line Drv w/ Idx		
	Pin	Wire Color	Pin	Wire Color	Pin	Wire Color	Pin	Wire Color	
Sig. A	E	BRN	Α	BRN	Α	BRN	Α	BRN	
Sig. B	D	ORN	В	ORG	В	ORG	В	ORG	
Sig. Z	С	YEL	С	YEL		—	С	YEL	
Power +V	В	RED	D	RED	D	RED	D	RED	
Com	А	BLK	F	BLK	F	BLK	F	BLK	
Case	_	—	G	GRN	G	GRN	G	GRN	
N/C	F		E	—		_	E	_	

—

С

Е

BRN/WHT

ORG/WHT

_

Н

L

J

BRN/WHT

ORG/WHT

YEL/WHT

6 7 & 10 Pin MS Connectors and Cables - Code 8= 0 to 9 B to M

Cable Configuration: PVC jacket, 105 $^{\circ}\text{C}$ rated, overall foil shield; 3 twisted pairs 26 AWG (output signals), plus 2 twisted pairs 24 AWG (input power)

_

_

Sig. A

Sig. B

Sig. Z

5 & 8 Pin M12 Accessory Cables when Code 8= N to R Connector pin numbers and cable assembly wire color information is provided here for reference.

Encoder Function		# 112859- ingle Ended		e # 112860- Single Ended	Cable # 112860- 8 Pin Differential		
	Pin	Wire Color	Pin	Wire Color	Pin	Wire Color	
Sig. A	4	BLK	1	BRN	1	BRN	
Sig. B	2	WHT	4	ORG	4	ORG	
*Sig. Z	5	GRY	6	YEL	6	YEL	
Power +V	1	BRN	2	RED	2	RED	
Com	3	BLU	7	BLK	7	BLK	
Sig. Ā	-	-	-	-	3	BRN/WHT	
Sig. B	_	-	-	-	5	ORG/WHT	
*Sig. Z	_	_	-	_	8	YEL/WHT	

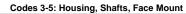
* Index not provided on all models. See ordering information Cable Configuration: PVC jacket, 105 °C rated, overall foil shield; 24 AWG conductors, minimum

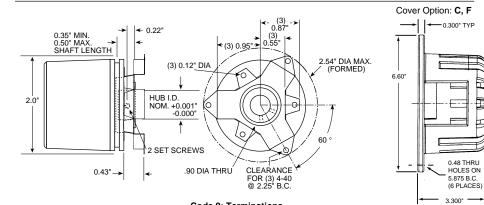
See "Accessories" Section for Connectors and Cable Assemblies Ordering Information




DIMENSIONS

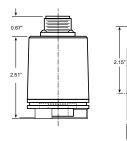
Series H20 Hub Shaft

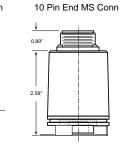


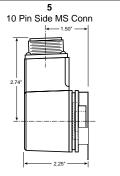




0, 2 1, 3 6, 7 Pin End MS Conn 6, 7 Pin Side MS Conn



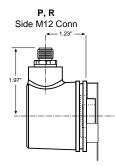






End M12 Conn

N, Q



2.25

- 1.50" -



ORDERING INFORMATION

Series H20 Hub Shaft

Code 1: Model	Code 2: PPR	Code 3: Housing	Code 4: Shaft	Code 5: Face Mount	Code 6: Shaft Seal	Code 7: Electrical	Code 8: Termination	Code 9: Options
H2] 0		2				
Ordering Information								
 Unidirectional (Channel A only) Bidirectional (Channels A and B) Bidirectional with Index (Channels A, B and Z) 	0001 0500 0005 0512 0010 0600 0050 0900 0060 1000 0086 1024 0100 1200 0120 1250 0125 1270 0180 1500 0200 1600 0250 1968 0300 2400 0360 2500 0400 2540	 Servo Mount Same as "0" above includes protective cover kit for mounting on 4 1/2" C-face Same as "0" above includes protective cover kit for mounting on fan cover 	 2 5/8" Dia. Hub Shaft and flex coupling 3 3/8" Dia. Hub Shaft and flex coupling 5 1/2" Dia. Hub Shaft and flex coupling 6 1/4" Dia. Hub Shaft and flex coupling 	2 (3) #4-40 @ 1.50" BC	0 no Shaft Seal 5 Shaft Seal	 0 5-26V in, 5-26V Open Collector out 1 5-26V in, 5-26V Open Collector out with 2.2 KΩ Pullups 2 5-26V in, 5-26V Push- Pull out A Same as "0" with extend. temp range B Same as "1" with extend. temp range C Same as "2" with extend. temp range available when: Code 1 is 1 or 2 and Code 8 is 2 through M, Q or R; or Code 1 is 3 and Code 8 is 4 thru M, Q or R: 3 5-26V in, 5-26V Differential Line Driver out (7272) 4 5-26V in, 5V Differential Line Driver out (7272) 5 5-26V in, 5 V Differential Line Driver out (4469) 6 5-15V in, 5-15 V Differential Line Driver out (4469) D Same as "3" with extend. temp range E Same as "4" with extend. temp range 	 Mount 6 Pin Conn, Side Mount 7 Pin Conn, End Mount 7 Pin Conn, End Mount 10 Pin Conn, Side Mount 10 Pin Conn, Side Mount 10 Pin Conn, Side Kount 18" Cable, Side Exit 36" Cable, Side Exit 36" Cable, Side Exit 10' Cable, Side Exit 25' Cable, Side Exit 5 Pin M12 Connector, End Mount P S Pin M12 Connector, Side Mount 8 Pin M12 Connector, End Mount 8 Pin M12 Connector, End Mount 8 Pin M12 Connector, Side Mount 	
109296-0001	9296-0001 Replacement flexible mount for Series H20 Hub Shaft							